

PRODUCT DATASHEET HE 28 W/830

LUMILUX T5 HE | Tubular fluorescent lamps 16 mm, high efficiency, with G5 base



AREAS OF APPLICATION

- Public buildings
- Offices
- Shops
- Supermarkets and department stores
- Industry
- Outdoor applications only in suitable luminaires

PRODUCT BENEFITS

- Good economy and efficiency
- Up to 20 % more economical than LUMILUX T8
- Up to 50 % smaller volume than comparable T8 lamps

PRODUCT FEATURES

- Luminous efficacy: up to 104 lm/W
- $\,$ $\,$ Very good lumen maintenance: 90 % throughout the service lifetime of the lamp
- Long average lifetime: up to 24,000 h (with QUICKTRONIC ECG)
- Good color rendering group: 1B (R_a: 80...89)
- Dimmable



TECHNICAL DATA

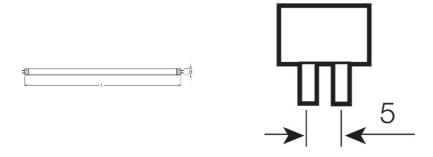
Electrical data

Nominal voltage	220 V	
Rated lamp efficacy (HF data 25 °C)	93 lm/W	
Rated wattage	27.90 W	
Nominal wattage	28.00 W	

Photometrical data

Color rendering index Ra	≥80		
Rated luminous flux	2600 lm		
Luminous flux at 25 °C	2600 lm		
Luminous flux at 35 °C	2900 lm		
Light color	830		
Rated color temperature	3000 K		
Nominal luminous flux	2600 lm		
Light color (designation)	LUMILUX Warm White		
Rated LLMF at 2,000 h	0.95		
Rated LLMF at 4,000 h	0.93		
Rated LLMF at 6,000 h	0.92		
Rated LLMF at 8,000 h	0.90		
Rated LLMF at 12,000 h	0.90		
Rated LLMF at 16,000 h	0.90		
Rated LLMF at 20,000 h	0.89		
Color temperature	3000 K		
Luminous flux	2600 lm		
Color rendering index Ra	≥80		

Dimensions & weight



Tube diameter 16 mm	
---------------------	--

Length	1149 mm
Length with base excl. base pins/connection	1149.00 mm
Diameter	16.0 mm
Maximum diameter	16.0 mm

Temperatures & operating conditions

Rated ambient temp.w.max.luminous flux	35.0 °C

Lifespan

Service life	19000 h ¹⁾
Lifespan	24000 h ¹⁾
Rated lamp survival factor at 2,000 h	0.99
Rated lamp survival factor at 4,000 h	0.99
Rated lamp survival factor at 6,000 h	0.99
Rated lamp survival factor at 8,000 h	0.99
Rated lamp survival factor at 12,000 h	0.99
Rated lamp survival factor at 16,000 h	0.97
Rated lamp survival factor at 20,000 h	0.85
Operation mode LLMF/LSF	HF
Rated lamp life time	24000 h
Nominal lamp life time	24000 h

 $^{^{1)}}$ With preheat ECG

Additional product data

Base (standard designation)	G5		
Mercury content	1.9 mg		
Show WEEE picto	Yes		
Product remark	Suitable for ECG operation only/Lamp designed for internal luminaire temperatures of 3040 °C; optimum luminous flux achieved at 35 °C		

Capabilities

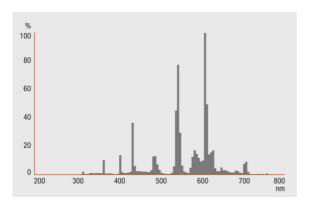
Dimmable	Yes
Suitable for indoor	Yes

Certificates & standards

Energy efficiency class	A+
Energy consumption	31 kWh/1000h

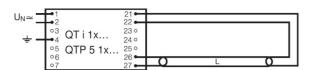
March 12, 2020, 08:32:18 **HE 28 W/830**

Light Distribution



Spectral power distribution

Wiring Diagram





Wiring diagram


Wiring diagram


SYSTEM GUARANTEE

OSRAM System+ Guarantee in combination with OSRAM ECGs

SAFETY ADVICE

In case of lamp breakage: www.ledvance.com/brokenlamp





Others graphics

Others graphics

LOGISTICAL DATA

Product code	Packaging unit (Pieces/Unit)	Dimensions (length x width x height)	Gross weight	Volume
4050300464787	Unpacked 1	1162 mm x 18 mm x 55 mm	105.33 g	1.15 dm³
4050300464794	Shipping carton box 40	1200 mm x 94 mm x 194 mm	4813.00 g	21.88 dm³
4050300591483	Sleeves 1	1170 mm x 20 mm x 23 mm	127.00 g	0.54 dm ³
4050300591490	Shipping carton box 20	1182 mm x 83 mm x 104 mm	2712.50 g	10.20 dm³

The mentioned product code describes the smallest quantity unit which can be ordered. One shipping unit can contain one or more single products. When placing an order, for the quantity please enter single or multiples of a shipping unit.

REFERENCES / LINKS

For more information on the system guarantee and the terms and conditions of the guarantee visit

www.ledvance.com/system-guarantee

DISCLAIMER

Subject to change without notice. Errors and omission excepted. Always make sure to use the most recent release.

HE 28 W/830 PRODUCT DATASHEET

LUMILUX T5 HE | Tubular fluorescent lamps 16 mm, high efficiency, with G5 base

Product name	Product name ECG	EAN	Nominal current	Nominal wattage + Power loss	Luminous flux at 35 °C	Number of lighting outlets
HE 28 W/830	QT-FIT 5 1x14-35	4008321971234	0.14 A	31.00 W	2600 lm	1
	QT-FIT 5 2x14-35	4008321971258	0.26 A	63.00 W	2600 lm	2
	QTi 1x14/24/21/39 GII	4008321383334	0.15 A	33.00 W	2700 lm	1
	QTi 1x28/54/35/49 GII	4008321383358	0.15 A	32.00 W	2600 lm	1
	QTi 1x28/54 DIM	4050300870588	0.14 A	30.10 W	2600 lm	1
	QTi 1x35/49/80 GII	4008321383372	0.15 A	33.00 W	2700 lm	1
	QTi 2x14/24/21/39 GII	4008321383396	0.29 A	63.00 W	2650 lm	2
	QTi 2x28/54/35/49 GII	4008321383419	0.28 A	61.00 W	2600 lm	2
	QTi 2x28/54 DIM	4050300870717	0.27 A	60.20 W	2600 lm	2
	QTi 2x35/49/80 GII	4008321658951	0.30 A	63.00 W	2650 lm	2
	QTi DALI 1x28/54 DIM	4050300870809	0.14 A	30.10 W	2600 lm	1
	QTi DALI 2x28/54 DIM	4050300870502	0.27 A	60.20 W	2600 lm	2
	QTP5 1x14-35	4008321329035	0.14 A	31.00 W	2600 lm	1
	QTP5 2x14-35	4008321329073	0.26 A	60.00 W	2600 lm	2