



MASTERColour CDM-R111 Elite



MASTERColour CDM-R111 Elite CDM-R111 Elite 70W/930 GX8.5 24D

MASTERColour CDM-R111 Elite combines the trendy look of 111 mm aluminum-reflector halogen lamps with the long life, high energy efficiency and crisp white light of MASTERColour CDM.

Warnings and Safety

- · Control gear must include end-of-life protection (IEC61167, IEC 62035)
- \cdot Use only with electronic control gear. 35W/930 lamps may also use electromagnetic gear.
- A lamp breaking is extremely unlikely to have any impact on your health. If a lamp breaks, ventilate the room for 30 minutes and remove the parts, preferably with gloves. Put them in a sealed plastic bag and take it to your local waste facilities for recycling. Do not use a vacuum cleaner.

Product data

General information	
Cap-Base	GX8.5 [GX8.5]
Operating Position	UNIVERSAL [Any or Universal (U)]
Life to 5% Failures (Nom)	8000 h
Life To 10% Failures (Nom)	9500 h
Life to 20% Failures (Nom)	10500 h
Life to 50% Failures (Nom)	12000 h
ANSI Code HID	C139/O
Switching Cycle	1050X
Flux measurement reference	Narrow Cone
Light technical	
Color Code	930 [CCT of 3000K]

Beam Angle (Nom)	24°
Beam Angle Technical (Nom)	23 °
Beam Angle Technical (Max)	28 °
Beam Angle Technical (Min)	18 °
Luminous Flux (Nom)	3550 lm
Luminous Intensity (Min)	12000 cd
Luminous Intensity (Nom)	16000 cd
Beam Description	Narrow Flood
Color Designation	Warm White (WW)
Lumen Maintenance 12000 h (Nom)	70 %
Lumen Maintenance 2000 h (Nom)	90 %
Lumen Maintenance 4000 h (Nom)	85 %
Design Mean Lumens	3100 lm

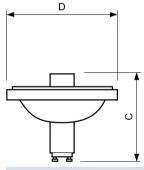
Datasheet, 2022, August 7 data subject to change

MASTERColour CDM-R111 Elite

Chromaticity Coordinate X (Nom)	0.434
Chromaticity Coordinate Y (Nom)	0.398
Correlated Color Temperature (Nom)	3000 K
Luminous Efficacy (rated) (Nom)	50 lm/W
Color Rendering Index (Min)	89
Color Rendering Index (Nom)	92
LLMF At End Of Nominal Lifetime (Nom)	70 %
Luminous Flux in 90° Cone (Rated)	3550 lm
Operating and electrical	
Power (Nom)	73.2 W
Re-Ignition Time (Min) (Max)	15 min
Warm Up Time to 60% Light (Nom)	120 s
Ignition Time (Max)	30 s
Voltage (Max)	98 V
Voltage (Min)	80 V
Voltage (Nom)	89 V
Controls and dimming	
Dimmable	No
Run-Up Time 90% (Max)	3 min
Mechanical and housing	
Bulb Finish	Reflector

R111 [R 111mm]
G
6.6 mg
6.6 mg
74 kWh
473283
871829168970600
MASTERColour CDM-R111 Elite CDM-R111 Elite
70W/930 GX8.5 24D
8718291689706
928195705330
1
MASTERC CDM-R111 ELITE 70W/930 GX8.5
24D
6
928195705330
96.000 g
MRS/UB-70/930-H-GX8.5-111/88/24

Dimensional drawing

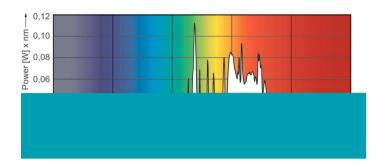


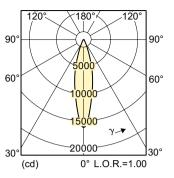
MASTERColour CDM-R111 Elite CDM-R111 Elite 70W/930 GX8.5 24D

Product	D (max)	C (max)
MASTERColour CDM-R111 Elite CDM-R111 Elite 70W/930	111 mm	95 mm
GX8.5 24D		

MASTERColour CDM-R111 Elite

Photometric data





LDLD_CDMR111E_0008-Light distribution diagram



© 2022 Signify Holding All rights reserved. Signify does not give any representation or warranty as to the accuracy or completeness of the information included herein and shall not be liable for any action in reliance thereon. The information presented in this document is not intended as any commercial offer and does not form part of any quotation or contract, unless otherwise agreed by Signify. Philips and the Philips Shield Emblem are registered trademarks of Koninklijke Philips N.V.